DRIVE-THRU FOR LEASE ON MAJOR BOULEVARD IN CULVER CITY



10812 JEFFERSON BOULEVARD

Culver City, CA 90230



RAFAEL PADILLA 310.395.2663 X102 RAFAEL@PARCOMMERCIAL.COM LIC# 00960188



APPROX. 4,000 SF BUILDING ON APPROX. 6,200 SF LAND

RENT: \$37,500 per month, NNN

NNN: Estimated to be \$1.25 per square foot per

month

TERM: 5-10 years

PARKING: 170 surface parking spaces provide

abundant parking for customers & employees

AVAILABLE: June 1, 2026

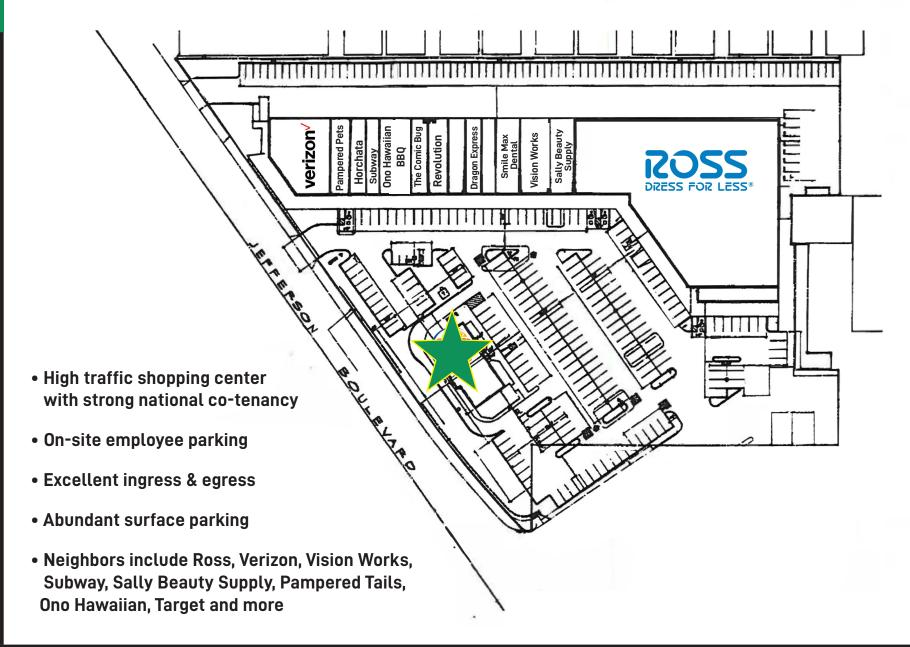
CURRENT OPERATOR: Burger King







RAFAEL PADILLA 310.395.2663 X102 RAFAEL@PARCOMMERCIAL.COM LIC# 00960188






RAFAEL PADILLA 310.395.2663 X102 RAFAEL@PARCOMMERCIAL.COM LIC# 00960188




Housing Units **8,490**



Educational Attainment **52%**with college or higher degree

Within 1 Mile



Estimated Population 19,272



\$138,049
79% earn more than \$100k



Median Home Value **\$975,846**



Apparel, Food/Entertainment & Services

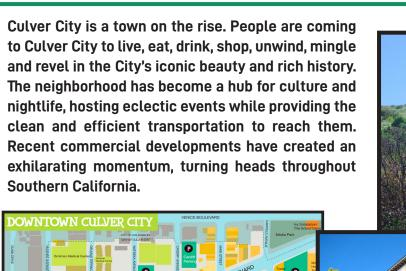
\$144,211


2023 yearly spending

	1-MILE RADIUS	3-MILE RADIUS	5-MILE RADIUS
POPULATION			
2028 Projected Population	18,844	281,392	758,075
2023 Estimated Population	19,272	284,709	771,928
2010 Census Population	19,473	272,124	763,118
Growth 2023-2028	-2.22%	-1.17	-1.79%
Growth 2010-2023	-1.03%	4.62%	1.15%
2023 HOUSEHOLD BY HH INCOME \$50,000 +			
\$50,000-\$74,999	921	16,569	44,245
\$75,000-\$99,000	1,124	13,642	34,018
\$100,000 +	4,306	54,761	141,103
TOTAL	6,351	84,972	115,849
2023 Estimated Average HH Income	\$138,049	\$119,865	\$219,366
2023 Estimated Households	7,716	118,652	318,595



RAFAEL PADILLA 310.395.2663 X102 RAFAEL@PARCOMMERCIAL.COM LIC# 00960188







RAFAEL PADILLA 310.395.2663 X102 RAFAEL@PARCOMMERCIAL.COM LIC# 00960188